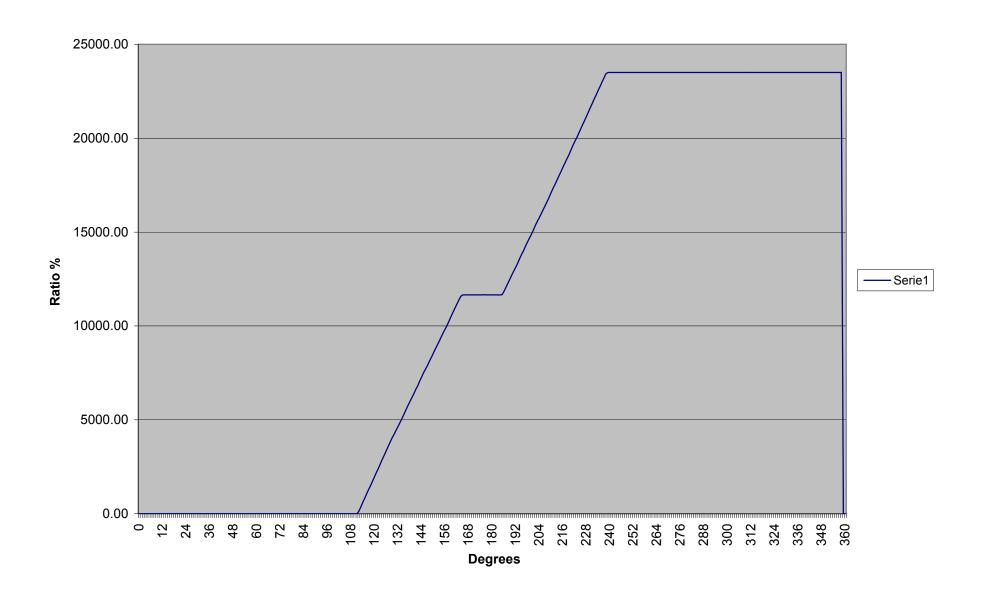
PL300-23K5-MBBGS249



Eingang-Potentiometer PL 300 ø 20.22 mm 5.000.000 Zyklen Leitplastik Singleturn Potentiometers PL 300 ø 20.22 mm 5.000.000 cycles Conductive plastic



Mechanische Daten	Mechanical Data	
Durchmesser	Diameter	22.22 mm
Maximales Einstelldrehmoment	Maximum torque	0.7 Ncm
Lebensdauer	Life expectancy	5.000.000 Zyklen/cycles
Elektrische Daten	Electrical Data	
Anschlusswiderstand R	Nominal resistance R	$1/5/10$ K Ω
Widerstandstoleranz	Resistance tolerance	± 20 %
Linearität	Linearity	± 1 %
Empf. Betriebsstrom im Schleiferkreis	Recommended wiper current	<0.1 μΑ
Maximaler Schleiferstrom im Störfall	Max. wiper curr. in case of malfunct.	10 mA
Belastung P	Power rating P	0.5 W/ 40°C
Maximale Anschlußspannung	Maximum supply voltage	$U_{\text{max}} = \sqrt{PxR'}$
Maximaler Übergangswiderstand	Maximum contact resistance	ENR 20 k Ω
Temperaturkoeffizient Spannungsteiler	Temperature coefficient voltage divider	50 ppm/°C
Spannungsfestigkeit	Dielectric strength	1000 VAC/1 min
Isolationswiderstand	Insulating resistance	10 G Ω bei/at 500 VDC
Umgebungsbedingungen	Environmental Conditions	
Lagertemperatur	Storage temperature	-40°C +105°C
Betriebstemperatur	Operating temperature	-25°C +85°C
Klimatische Prüfklasse	Climatic rating	25/085/56
Schutzart	Protection rating	IP 50
Vibrationen	Vibration	10 G (30 – 2000 Hz, 0.75 mm)
Schock	Shock	50 G (Halbsinus, 7 ms)
		50 G (half sine pulse, 7 ms)
Material	Material	
Gehäuse	Housing	Aluminium eloxiert
	ot 6	anodized aluminium
Achse	Shaft	Rostfreier Stahl/Stainless steel
Anschlüsse	Connections	Messing vergoldet/brass gold plated

Optionen

- Linearität $\pm 0.25\%$
- Spezialachse, max. Länge 50 mm
- kugelgelagert
- elektrische Drehwinkel zwischen 15° und 348°
- mechanische Drehwinkel zwischen 45° und 360°
- Wid.-Tol. ±10%
- metrisches Gewinde M10 x 0.75
- Schutzart IP 65

Options

- Linearity \pm 0.25%
- Customer specific shaft (max. length 50 mm)
- Ball bearing
- \bullet Electrical angle from 15° to 348°
- \bullet Other mechanical angle from 45° to 360°
- Resistance tolerance ± 10%
- Metric thread M 10 x 0.75
- Protection rating IP 65

Тур	Model	PL 300-AA-UK	PL 300-AA-FK	PL 300-BA-UK	PL 300-BA-FK	PL 300-BB-UK
Anschlussbilder	Connecting diagrams	1	1	1	1	2
Massbilder	Dimension drawings	A	В	С	D	С
Buchsenart	Bushing	Zoll/Imperial	Flansch/Pilot dia.	Zoll/Imperial	Flansch/Pilot dia.	Zoll/Imperial
Elektr. Drehwinkel	Electr. angle	340°	340	340°	340°	2 x 105°
Mechanischer	Mechanical	360° durchdrehbar				
Drehwinkel	angle	360° Cont. rotation				

Anschlussbilder

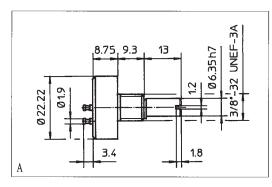
Connecting diagrams

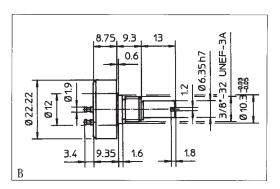


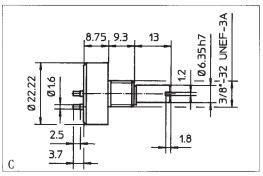


Massbilder

Dimension drawings







	8.75, 9.3, 13	34
	0.6	1.2 Ø 6.35h7 32 UNEF-3A
Ø22.22 Ø12 Ø1.6		3/8"-32
1 1		=1=1=101
2.5 3.7	9.35 1.6	1.8

Zubehör Accessories

Art. Nr.	Тур	Bezeichnung	Bemerkung
Art. No.	Model	Marking	Remarks
20054	Mutter	3/8" UNEF	serienmässig
20054	Nut	3/8" UNEF	standard item
20020	Scheibe	Fächerscheibe 3/8	serienmässig
20020	Washer	Fan washer 3/8	standard item

Typenbezeichnung/ Abkürzungen Marking/Remarks

Anschlussarten:	AA = Kopflötstift achsial		
Connections:	AA = head soldering pin axial		
	BA = Print achsial		
	BA = axial print		
	BB = Print achsial/Mittelabgr.		
	BB = axial print/center tap		
Gewindebuchse	U = Zoll-Gewinde		
Bushing:	U = imperial thread		
	F = Zoll-Gewinde m. Flansch		
	F = Pilot diam.		
Achse:	K = ø 6.35 mm, mit Schlitz		
Shaft:	$K = \emptyset 6.35 \text{ mm}$, slotted		
	Z = nach Zeichnung		
	Z = accord. to drawing		

Singleturn Potentiometers Conductive Plastic

Series PL300



Special features

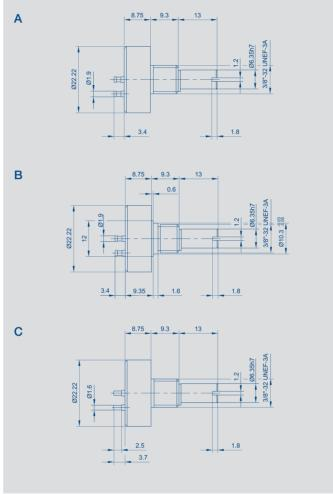
- very small dimensions
- individual variability
- 10 x 10⁶ movements
- excellent linearity, ±0.25 % on request
- very high resolution better 0.1°

Very small dimensions characterize this potentiometer.

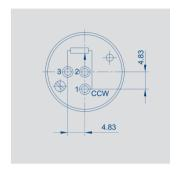
The robust version combines precision and low-cost design for use in servo systems or for measuring applications.

The careful selection of the materials and high quality of the components used ensure a constant and high level of quality throughout the entire service life of the sensor.

Special designs with other angular ranges and shaft dimensions on request.



Description				
Size	Synchro 9			
Housing	anodized aluminium			
Shaft	brass, nickel plated			
Bearings	sleeve bearings			
Resistance element	conductive plastic			
Wiper assembly	precious metal multi-finger wiper			
Electrical connections	solder pins, gold plated			



Type designations	PL300AA-UK	PL300AA-FK	PL300BA-UK	
Mechanical Data				
Dimensions	see drawing A	see drawing B	see drawing C	
Mounting	nut 3/8"UNEF and s	serrated washer 3/8"		
Mechanical travel	360 continuous			٥
Permitted shaft loading (axial and radial) static or dynamic force	1			N
Torque	≤ 0.7			Ncm
Maximum operational speed	300			min-1
Weight	12			g
Electrical Data				
Actual electrical travel	340 ±3			٥
Available resistance values	1; 5; 10			kΩ
Resistance tolerance	± 20			%
Repeatability	0.03 (=0.1°)			%
Effective temperature coefficient of the output-to-applied voltage	typical 5			ppm/K
Independent linearity	± 1			%
Max. permissible applied voltage	20			V
Recommended operating wiper current	≤1			μА
Max. wiper current in case of malfunction	10			mA
Insulation resistance (500 VDC, 1 bar, 2 s)	≥ 10 000			ΜΩ
Dielectric strength (AC, 50 Hz, 1 min, 1 bar)	1 000			V
Environmental Data				
Temperature range	-25+85			°C
Vibration	302000 A _{max} = 0.75 a _{max} = 10			Hz mm g
Life	10 x 10°			movements
Shock (DIN IEC68T2-27)	50 11			g ms
Protection class (DIN 40050)	IP50			

Order designations / Abbreviations

AA: head soldering pin axial BA: axial print soldering pin UK: imperial thread, axis Ø 6.35 mm with slot FK: imperial thread with pilot diam. Ø 10.3 mm, axis Ø 6.35 mm with slot

Included in delivery

1 nut 3/8" UNEF 1 serrated washer 3/8"

Recommended accessories

Process-controlled indicators MAP... with display, Signal conditioner MUP... for standardized output signals

Important

All the values given in this data sheet for linearity, lifetime and temperature coefficient in the voltage dividing mode are quoted for the device operating with the wiper voltage driving on operational amplifier working as a voltage follower, where virtually no load is applied to the wiper ($l_e \le 1~\mu$ A).

Order designations				
Туре			Art.no.	R in kΩ
PL300	1K0	AA130 UK	001301	1
PL300	5K0	AA130 UK	001304	5
PL300	10K0	AA130 UK	001307	10
PL300	1K0	AA130 FK	001300	1
PL300	5K0	AA130 FK	001303	5
PL300	10K0	AA130 FK	001306	10
PL300	1K0	BA130 UK	001302	1
PL300	5K0	BA130 UK	001305	5
PL300	10K0	BA130 UK	001308	10