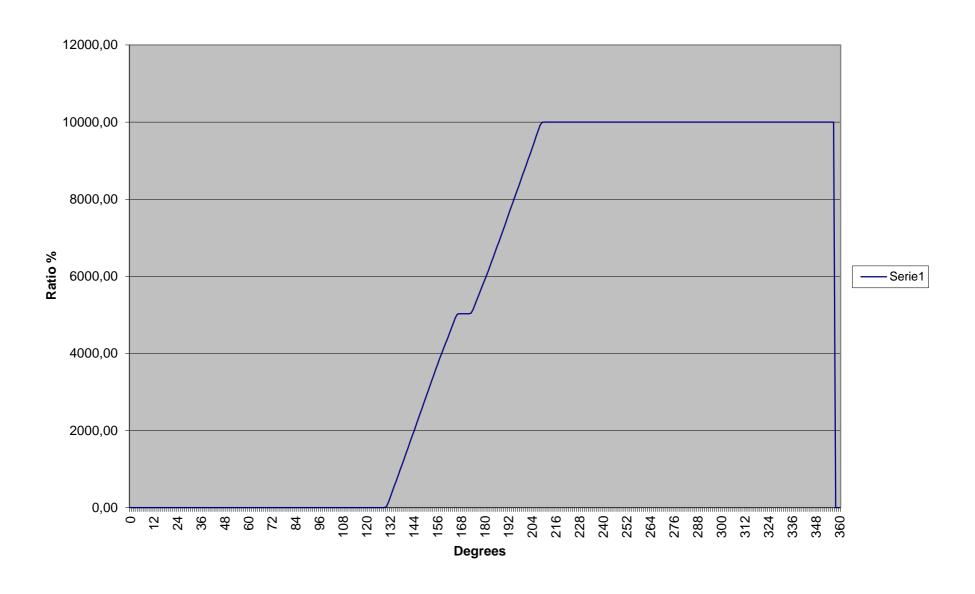
fcp22e-80-10k-200fcw11a



MODEL FCP22E



Conductive Plastic

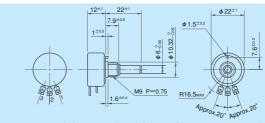
■ Bushingmount ■ Low-cost Item ■ RoHS Compliant

U.S.A. PAT. No.4400687 F.R.G. PAT. No.3136765 HONGKONG PAT. No.751 of 1984 U.K. PAT. No.2087160 FRANCE PAT. No.8118538 SINGAPORE PAT. No.372/84



Model FCP22E (Plastic Housing)

Standard Dimensions



Note: 1. 1 pc. each inner teeth washer and hex nut are attached.
2. Please process the mounting hole on the panel. The diameter should be 10.32 mm + 0.05.

General Specifications

Standard Resistance Values	1k, 2k, 5k, 10k (Ω)	
Special Practical Resistance Values	500, 20k, 50k, 100k (Ω)	
Total Resistance	Standard Class ±15% (L)	
Tolerance	Precision Class ±10% (K)	
Independent Linearity	Standard Class ±1.5%	
Tolerance	Precision Class ±1.0%	
Resolution	Essentially infinite	
Output Smoothness	Within 0.1% against input voltage	

Contact Resistance Variation	Within 2% C.R.V.	
Power Rating	1.0W	
Electrical Travel	320° ±5°	
Mechanical Travel	360° (Endless)	
Insulation Resistance	Over 1,000M Ω at 500V.D.C.	
Dielectric Strength	1 minute at 500V.A.C.	
Starting Torque	Within 5mN • m (50gf • cm)	
Resistance Temperature Coefficient	±400p.p.m./°C	
Mass	Approx. 20a	

Special Specifications Available

(In case of the potentiometer with special specifications, the general specifications and environmental specifications may change. Please consult us in advance.)

- Extra tap (Available up to 1 tap)
- Shaft with front and rear extension (Rear shaft with 6mm dia. and 20mm length)
- Multi-ganged (Available up to 10 gangs)
- With stopper (Rotating angle is 320° and stopper strength is 0.6N · m [6kgf · cm])
- Special electrical travel
- Shaft dia. (φ6.35mm) & bushing with inch dimension
- Special machining on the shaft

MODEL FCP22R

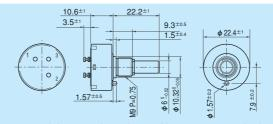


■ Conductive Plastic ■ Bushingmount ■ Low-cost Item ■ RoHS Compliant



Model FCP22R (Plastic Housing)

Standard Dimensions



Note: 1. 1 pc. each inner teeth washer and hex nut are attached. 2. Please process the mounting hole on the panel. The diameter should be $10.32 \text{mm}^{+0.05}$.

General Specifications

Standard Resistance Values	1k, 2k, 5k, 10k (Ω)	
Special Practical Resistance Values	500, 20k, 50k, 100k (Ω)	
Total Resistance	Standard Class ±15% (L)	
Tolerance	Precision Class ±10% (K)	
Independent Linearity	Standard Class ±1.5%	
Tolerance	Precision Class ±1.0%	
Resolution	Essentially infinite	
Output Smoothness	Within 0.1% against input voltage	

Contact Resistance Variation	Within 2% C.R.V.		
Power Rating	1.0W		
Electrical Travel	340° ±5°		
Mechanical Travel	360° (Endless)		
Insulation Resistance	Over 1,000M Ω at 500V.D.C.		
Dielectric Strength	1 minute at 500V.A.C.		
Starting Torque	Within 5mN · m (50gf · cm)		
Resistance Temperature Coefficient	±400p.p.m./°C		
Mass	Approx. 20g		

Special Specifications Available

(In case of the potentiometer with special specifications, the general specifications and environmental specifications may change. Please consult us in advance.)

- Extra tap (Available up to 1 tap)
- Special electrical travel
- Shaft dia. (φ 6.35mm) & bushing with inch dimension

Special machining on the shaft

(Conductive Plastic)

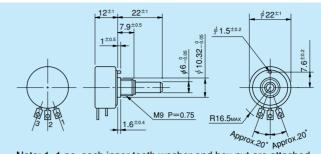
MODEL FCP22E

(Bushingmount)

Standard Dimensions



Model FCP22E (Plastic Housing)



Note: 1. 1 pc. each inner teeth washer and hex nut are attached.

2. Please process the mounting hole on the panel to be mounted with this potentiometer by the diameter of $10.32 \text{mm}^{+0.05}$

General Specifications

Standard Resistance Values:

Special Practical

500, 20k, 50k, 100k (Ω) **Resistance Values:**

Total Resistance Tolerance:

Standard Class ±15% (L) Precision Class ±10% (K)

1k, 2k, 5k, 10k (Ω)

Independent Linearity

Tolerance:

Standard Class ±1.5% Precision Class ±1.0%

Resolution: Essentially infinite

Output Smoothness:

Within 0.1% against input voltage

Contact Resistance

Within 2% C.R.V. Variation:

Power Rating: 1.0W 320° 360° ±5° **Electrical Travel: Mechanical Travel:** (Endless)

Over 1,000M Ω at 500V.D.C. **Insulation Resistance: Dielectric Strength:** 1 minute at 500V.A.C. Within 5mN·m (50gf·cm) Starting Torque:

Resistance **Temperature**

±400p.p.m./℃ Coefficient: Approx. 20g Mass:

Special Specifications Available

Extra taps (Available up to 1 tap), Shaft with front and rear extension (Rear shaft with 6mm dia. and 20mm length), Multiganged (Available up to 10 gangs), With stopper (Rotating angle becomes 320° and stopper strength is 0.6N m [6kgf·cm]), Special electrical travel, Shaft dia. (ϕ 6.35mm) bushing with inch dimensions, Special machining on the shaft.

LOW-COST ITEM

Conductive Plastic

MODEL FCP22R

(Bushing mount)

Standard Dimensions



Model FCP22R (Plastic Housing)

10.6± 9 3±0.5 φ22.4±1 1.5[±]0.4 1.57±0.5 $\phi 6^{\circ}$

Note: 1. 1 pc. each inner teeth washer and hex nut are attached. 2. Please process the mounting hole on the panel to be mounted with this potentiometer by the diameter of $10.32 \text{mm}_{0}^{+0.05}$.

General Specifications

Standard Resistance

1k, 2k, 5k, 10k (Ω) Values: Special Practical

Resistance Values: Total Resistance

Tolerance:

500, 20k, 50k, 100k (Ω)

Standard Class ±15% (L Precision Class ±10% (K)

Independent Linearity **Tolerance:**

Standard Class ±1.5% Precision Class ±1.0%

Resolution:

Essentially infinite
Within 0.1% against input voltage **Output Smoothness:**

Contact Resistance

Within 2% C.R.V. Variation: 1.0W **Power Rating:**

340° **Electrical Travel:** 360° (Endless) **Mechanical Travel:**

Over 1,000M Ω at 500V.D.C. **Insulation Resistance: Dielectric Strength:** 1 minute at 500V.A.C. Within 5mN·m (50gf·cm) Starting Torque:

Resistance Temperature

±400p.p.m./℃ Coefficient: Mass: Approx. 20g

Special Specifications Available

Extra taps (Available up to 1 tap), Special electrical travel, Shaft dia. (ϕ 6.35mm) & bushing with inch dimensions, Special machining on the shaft.

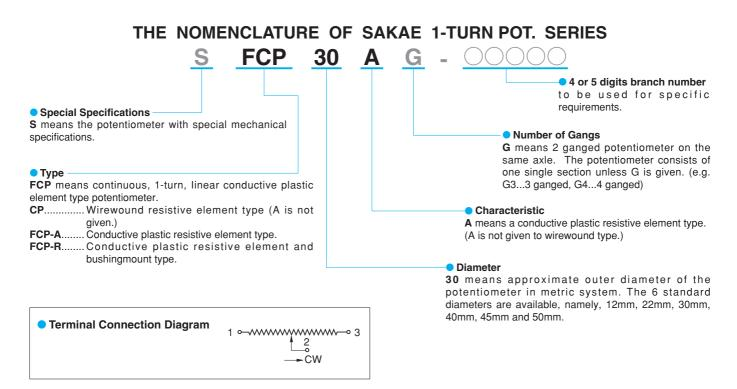


1-TURN POTENTIOMETER

(Precision 1-turn, Wirewound & Conductive Plastic Element)

SAKAE 1-turn Potentiometers are fully continuous rotation potentiometers without stopper and are highly reliable in offering an excellent quality as well as a prolonged rotating life. There are 2 kinds of resistive element available in this series: Wirewound (CP) and Conductive Plastic (FCP-A) elements. You can easily make a best selection between these versions to your versatile application programs ranging from hand-operating use to servo applications.

CP or **FCP-A** is respectively contained in an aluminum housing case processed by electrolytic corrosion-proof plating in silver color **(CP)** and black color **(FCP-A)** with performances and dimensions according to U.S. MIL, and V.R.C.I. Standards. They are light in weight and small in size as well as of rigid construction. Selection of any desired item is possible among a variety of standard models, of which diameters are variable between 12mm and 50mm.



SELECTION GUIDE

Kind of Element	Diameter (mm)	Model No.	Features		
	φ22	CP22C, CP22E	Bushingmount type low-cost pot. with outer diameter of 22mm.		
Wirewound	φ 22~ φ 50	CP22, CP30, CP45, CP50	Servomount type precision pots with outer diameter of 22mm to 50mm and excellent in temperature coefficient.		
Conductive Plastic	φ12, φ 22	FCP12AC, FCP22AC, FCP22E FCP22R	Bushingmount type low-cost pots with outer diameter of 12mm and 22mm.		
		FCPS22AC	Servomount type low-cost pot. with outer diameter of 22mm.		
	φ 12~ φ 50	FCP12A, FCP22A, FCP30A, FCP40A, FCP50A	Servomount type precision pots with outer diameter of 12mm to 50mm and with a patented multi-finger contact to make a good contact stability and excellent high speed tracking ability.		



General Performances

		Standard	Special					;			
Kind of Element	Model No.	Total Resistance Range (Ω)	Lower Resistance Values (Ω)	Higher Resistance Values (Ω)	linearity Tolerance (%)	With Stopper	Front and Rear Shaft Extension	Extra Taps	Simple Sealing Type	With switch	Multi- ganged
	CP22C	50~10k	10, 20	20k	±0.5~±0.25	0	0	0	0	_	_
	CP22E	50~10k	10, 20	20k	±0.5~±0.25	0	0	0	0	_	0
Wirewound	CP22	50~10k	10, 20	20k	±0.5~±0.2	0	0	0	0	_	0
wirewound	CP30	50~20k	10, 20	50k	±0.5~±0.15	0	0	0	0	_	0
	CP45	50~20k	10, 20	50k	±0.5~±0.1	0	0	0	0	0	0
	CP50	50~20k	10, 20	50k	±0.5~±0.1	0	0	0	0	0	0
	FCP12AC	1k~10k	500	20k, 50k, 100k	±2.0~±1.0	0	0	0	0	_	_
	FCP12A	1k~10k	500	20k, 50k, 100k	±2.0~±1.0	0	0	0	0	_	_
	FCP22AC	1k~10k	500	20k, 50k, 100k	±1.5~±1.0	0	0	0	0	_	_
	FCP22E	1k~10k	500	20k, 50k, 100k	±1.5~±1.0	0	0	0	0	_	0
	FCP22R	1k~10k	500	20k, 50k, 100k	±1.5~±1.0	_	_	0	_	_	_
Conductive Plastic	FCPS22AC	1k~10k	500	20k, 50k, 100k	±1.0~±0.5	0	0	0	0	_	_
i idolio	FCP22A	1k~10k	500	20k, 50k, 100k	±1.0~±0.3	0	0	0	0	_	0
	FCP30A	1k~10k	500	20k, 50k, 100k	±1.0~±0.2	0	0	0	0	_	0
	FCP40A	1k~10k	500	20k,50k,100k,200k	±0.5~±0.1	0	0	0	0	0	0
	FCP50A	1k~10k	500	20k, 50k, 100k, 200k, 500k	±0.5~±0.05	0	0	0	0	0	0

Note: 1. For detailed performances, please refer to specifications of each model in this catalog.

Environmental Performances

Model Nos. Parameters	CP22C, CP22E, CP22, CP30, CP45, CP50 (LNB22)	FCP12AC, FCP12A, FCP22E, FCP22R, FCP22AC, FCPS22AC	FCP22A, FCP30A, FCP40A, FCP50A - 55°C∼+ 125°C			
Operating Temperature Range	− 55°C~+ 105°C	- 55°C∼+ 105°C				
Temperature Cycle	5 cycles under − 55°C ∼ + 105°C Total resistance value variation: within ± 5% No mechanical damage	5 cycles under − 55°C ∼+ 105°C Total resistance value variation: within ± 10% No mechanical damage	5 cycles under − 55°C ∼+ 125°C Total resistance value variation: within ± 10% No mechanical damage			
Exposure at Low Temperature	24 hours at -55° C Total resistance value variation: within $\pm 5\%$ No mechanical damage	24 hours at − 55°C Total resistance value variation: within ± 5% No mechanical damage	24 hours at — 55°C Total resistance value variation: within ± 5% Output voltage variation: within 0.5% No mechanical damage			
Exposure at High Temperature	1,000 hours at 105°C Total resistance value variation: within ± 5% No mechanical damage	1,000 hours at 105°C Total resistance value variation: within ± 10% No mechanical damage	1,000 hours at 125°C Total resistance value variation: within ± 10% Output voltage variation: within 0.5% No mechanical damage			
Vibration	10Hz to 2,000Hz 147m/s² 12 hours Total resistance value variation: within ± 5% No mechanical and electrical damage	10Hz to 2,000Hz 147m/s² 12 hours Total resistance value variation: within ± 2% No mechanical and electrical damage	10Hz to 2,000Hz 147m/s² 12hours Total resistance value variation: within ± 2% No mechanical and electrical damage			
Shock	490m/s² 11ms 18 times Total resistance value variation: within ± 1% No mechanical and electrical damage	490m/s² 11ms 18 times Total resistance value variation: within ± 1% No mechanical and electrical damage	490m/s² 11ms 18 times Total resistance value variation: within ± 1% No mechanical and electrical damage			
Moisture Resistance	40° C 95% RH 240 hours Total resistance value variation: within \pm 10% Insulation resistance: over 10MΩ	40°C 95% RH 120 hours Total resistance value variation: within \pm 10% Insulation resistance: over 10MΩ	40° C 95% RH 120 hours Total resistance value variation: within \pm 10% Insulation resistance: over 10MΩ			
Rotational Life Expectancy (at 25°C)	No load at 40 r.p.m. 1,000,000 shaft revolutions 500,000 shaft revolutions for CP22C & CP22E Total resistance value variation: within \pm 5% against initial value Independent linearity tolerance: within 150% of specified value Noise: within 500 Ω E.N.R.	No load at 400 r.p.m., inverting every 15 minutes FCP12AC···5,000,000 shaft revolutions FCP12A	No load at 400 r.p.m., inverting every 15 minutes 50,000,000 shaft revolutions Total resistance value variation: within ± 10% against initial value Independent linearity tolerance: within 150% of specified value Output smoothness: within 150% of specified value			

Note: 2. In case of the potentiometer with special resistance values and special specifications, the above performances may vary and therefore, please consult us in advance, separately.

3. As for operating temperature range, we can't always guarantee exactly the same performances and values in actual industrial applications even if the temperature out there is within standard range. (Please see page 23 in this catalog for further details.)

4. All values of each parameter were measured under standard temperature and standard testing conditions. For the values during the tests and other characteristics, please ask us senarately.

separately.

5. In case of model LNB22, all values mentioned in the above table are reference only.