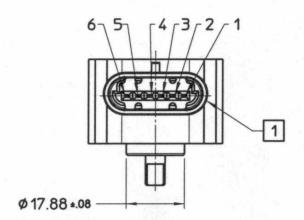
# Dual Output Hall Effect Sensor

# Hall Effect Sensor

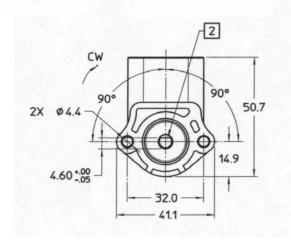
BEI now offers the latest in rugged, non-contacting Hall effect sensing technology with the 9900 series rotary sensor. This design offers the benefits of potentiometers (simple construction and-few components) while providing the superior reliability and durability of non-contacting technology.

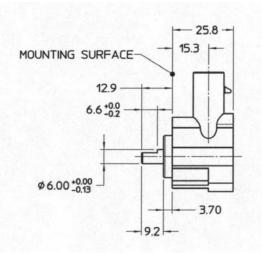
Unlike most similar products, this design provides the full redundancy of two\* independent Hall detectors in a common package. The Hall detectors are rigidly supported to meet the severe durability requirements in most automotive and off-highway applications. The device contains two programmable Hall effect sensors that can be configured to a wide variety of application requirements in a compact package with an integral, sealed connector.





CONNECTOR PIN OUTPUT		
SENSOR 1		SENSOR 2
Vs	1	5
GROUND	2	6
OUTPUT	4	3





1 Connector mates with Packard Electric METRI-Pack 150 series, pull-to-seat 6 pin sealed connector assemblies.

Shaft flat is shown with sensor outputs at 50% Vs.

NOTE: All dimensions are shown in millimeters.

\*Single output sensors also available

# Dual Output Hall Effect Sensor


#### Features:

- Rotating magnet / fixed sensor configuration provides improved accuracy and reliability
- Two independent outputs for redundancy
- Fully programmable outputs; programmable offset, gain, slope, and temperature compensation
- Sintered magnets provide excellent temperature stability and corrosion resistance
- Ratiometric output
- One time programming through connector (at Duncan) provides high accuracy
- Fully sealed construction
- Extended temperature range: -40° to +125°C available optionally
- Can be provided with or without return spring
- Clockwise or counterclockwise options available

## **Mechanical Specifications**

Mechanical Travel -90° to +90°

Frequency Response 1,000Hz minimum
Weight 40 grams maximum



Vs (%)

90

50 45

25

SENSOR 1

SENSOR 2

## **Electrical Specifications**

Mechanical Input Range  $-45^{\circ}$  to  $+45^{\circ}$  (-60° to  $+60^{\circ}$  range available as a custom option)

Input Voltage  $5.0 \text{ V} \pm 0.25 \text{V DC}$ 

Input Current 10mA maximum per output

20mA maximum total

Sensor 1 Output 0.5V - 4.5V Sensor 2 Output 0.25V - 2.25V

(Different output voltage range for sensor outputs available as a custom option)

Accuracy  $\pm 2.0\%$  of full scale at room temperature

±3.0% of full scale over operating temperature range

Resolution Analog (continuous)

### **Environmental Specifications**

Electromagnetic Compatibility 100V/meter, 14kHz – 1GHz range

Vibration 5G peak, 60 - 2,000 Hz

Shock 50Gs, half sine pulse, 5 m sec duration

Operating temperature range -40°C to +85°C

(wider operating temperature  $-40^{\circ}$  to  $+125^{\circ}$ C available as a custom option)

Storage temperature range -55°C to +105°C