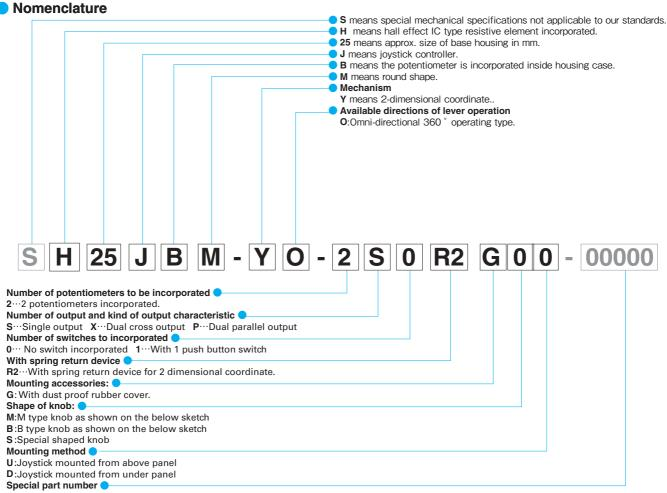


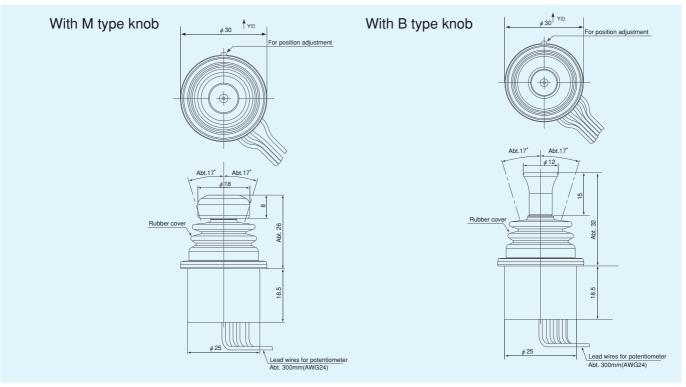
H25JB

● 2-dimensional coordinate ● With a hall effect IC



In case we produce customized product, we add 4 or 5 digit branch number.

Standard Dimensions



11

RoHS Compliant

"Sakae"





H25JBM-YO-2S0R2GMU

H25JBM-YO-2S0R2GBU

STANDARD SPECIFICATIONS

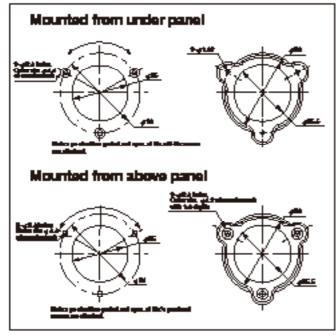
Mechanical Performance

Controlling range of operating lever	Omni-directionally approx. ±17° from center position
Operating force	Spring return device (Automatically return to center) X&Y directions: Approx. 1N~2.5N
Operating temperature range	-20°C~+60°C
Vibration	10Hz~55Hz 98m/s ²
Shock	294m/s²
Mechanical life expectancy	Approx. 2,000,000 operations
Mass	Single output type: Approx. 22g Dual output type: Approx. 24g

Electrical Performance

Applied voltage	D. C. 5V ±10%
Effective output	0.5V~4.5V
Electrical rotating angle	X&Y directions: Approx. ±17° (Approx.34°)
Independent linearity tolerance	±3%FS
Load resistance	Over 10kΩ
Dielectric strength	1 minute at A. C. 500V
Insulation resistance	Over 1,000MΩ at D. C. 500V
EMS durability	100V/m (80MHz~1GHz 1kHz sine-wave 80%AM modulation)
ESD durability	±8kV contact ±15kV aerial discharge (Based on IEC61000-4-2)

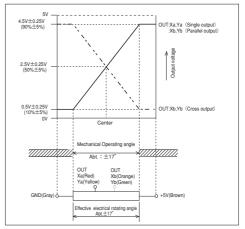
Panel Arrangements



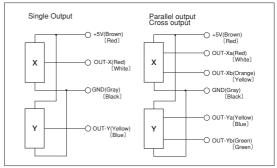
Special Specifications Available

Please see page 51, a table of "Standard and Special Specifications Available".

Output Characteristic



Terminal Connection Diagram



Note:Colowrs shown in square brackets are colors for lead wires when H25JB model is assembled on the mini cobra shaped knob (p.40).