

MODEL 46HD

■ Wirewound ■ Bushingmount ■ Servomount ■ RoHS Compliant

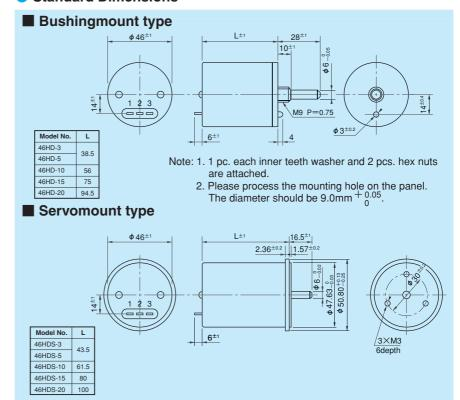


Model 46HD-10

Standard Model Numbers

Bushingmount type							
3-turn models	46HD-3						
5-turn models	46HD-5						
10-turn models	46HD-10						
15-turn models	46HD-15						
20-turn models	46HD-20						
Servomount type							
3-turn models	46HDS-3						
5-turn models	46HDS-5						
10-turn models	46HDS-10						
15-turn models	46HDS-15						
20-turn models	46HDS-20						

Standard Dimensions



General Specifications

Standard Resistance Range	10 Ω to 20kΩ (3-turn)						
	20 Ω to 50k Ω (5-turn)						
	50Ω to 100 k Ω (10,15-turn)						
	50Ω to 200 k Ω (20-turn)						
Max. Practical Resistance Value	50 k Ω , 100 k Ω (3-turn)						
	100kΩ (5-turn)						
	200kΩ (10,15-turn)						
	500kΩ (20-turn)						
	Standard Class ±3% (H)						
	$(\pm 5\%$ (J) in case of within 1k Ω						
Total Resistance	Precision Class ±1% (F)						
Tolerance	(in the pot. with a single-wire resistive element,						
	the precision class should read $\pm 2\%$ (G)]						
	3,5-turn 10, 15, 20-turn						
Independent Linearity	Standard Class ±0.4% ±0.3%						
Tolerance	Precision Class ±0.2% ±0.1%						
	(Within $5k\Omega$) ($\pm 0.25\%$) ($\pm 0.15\%$)						

Power Rating	2.0W (3-turn) 2.5W (5-turn) 5.0W (10-turn) 7.5W (15-turn) 10.0W (20-turn)				
Noise	Within 100 Ω E.N.R.				
Electrical Travel	$360^{\circ} \times n \pm 5^{\circ}$ (n: No. of turns)				
Mechanical Travel	360° ×n + 10° 0°(n: No. of turns)				
Insulation Resistance	Over 100MΩ at 1,000V.D.C.				
Dielectric Strength	1 minute at 1,000V.A.C.				
Starting Torque	Within 20mN · m (200gf · cm) (Bushingmount type) Within 10mN · m (100gf · cm) (Servomount type)				
Stopper Strength	Approx. 0.9N • m (9kgf • cm)				
Resistance Temperature Coefficient	±20p.p.m./°C				
Mass	Approx. 90g (3,5-turn) Approx. 120g (10-turn) Approx. 150g (15-turn) Approx. 180g (20-turn)				

Special Specifications Available

(In case of the potentiometer with special specifications, the general specifications and environmental specifications may change. Please consult us in advance.)

- 30-turn type (S46HD-30)
- Multi-ganged (Available up 2 gangs)
- With limit-switches
- Shaft with front and rear extension (in case of bushingmount type, rear shaft with 6mm dia. and 28mm length together with the bushing of M9
- × 10mm and in case of servomount type, rear shaft with 6mm dia. and 15mm length)
- Shaft dia. (φ6.35mm) & bushing with inch dimension
- Simple sealed housing
- Oil-filled type (OF46HD)

Special machining on the shaft



Standard Resistance Values ■ No. of Wire Turns ■ Resistance Wire Used

Resist. Value (Ω)	0.5	1	2	5	10	20	50	100	200	500
46HD-3	*	*	*	*	556	690	950	1,190	1,515	2,080
46HD-5	*	*	*	*	*	925	1,275	1,640	2,080	2,860
46HD-10	*	*	*	*	*	*	2,000	2,500	3,180	4,350
46HD-15	*	*	*	*	*	*	2,530	3,220	4,160	5,710
46HD-20	*	*	*	*	*	*	3,030	3,920	5,120	7,140
Resist. Wire Used	Cu-Ni System									

Resist. Value (Ω)	1k	2k	5k	10k	20k	50k	100k	200k	500k
46HD-3	2,550	2,330	3,225	4,080	5,130	6,890*	8,330*	_	_
46HD-5	3,450	3,230	4,170	5,720	7,410	11,000	12,500*	_	_
46HD-10	5,400	6,850	6,600	8,550	10,850	14,900	18,850	24,390*	_
46HD-15	7,410	9,510	8,800	11,300	14,500	20,000	25,600	32,250*	_
46HD-20	9,300	11,900	14,100	13,150	16,950	23,250	30,790	38,200	55,550 *
Resist. Wire Used	С	u-Ni Syster	n			Ni-Cr	System		

Note: Mark * shows the pot. with a single-wire resistive element, which gives an essentially infinite resolution.

Mark * shows special high resistance value.

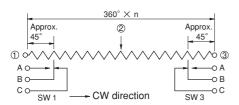
S46HD Series with LIMIT-SWITCHES

46HD Series Helicalohm potentiometer can have Limit-Switch built in. Limit-Switch works as an alert and can prevent the mechanical stopper from being fractured and it is also used as a compact automatic control unit.

There are basically 2 types depending on where it is mounted. Unless being specified, circumscription type (b) is supplied.

Inscription Type (a)

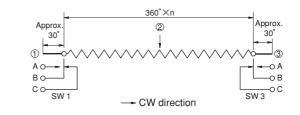
Limit-Switch is activated within effective electrical rotating angle $(360^{\circ} \times n)$.

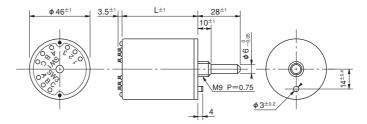




Circumscription Type (b)

Limit-Switch is activated outside effective electrical angel (360° x n).





- Rating of Limit-Switch is 5 A. 125V. A.C. (or 2.5A, 250V. A.C.)
- Outer dimensions of these special versions are the same as those of standard model 46HD Series except its body length which is longer than the latter by 28 mm.
- Electrical and mechanical specifications and mounting dimensions are also the same as those of standard model 46HD series.
- As for smaller multi-turn potentiometer with limit-switches, please see page 44.